

2023 Candy Corn Classic

SUNDAY, NOVEMBER 19TH 2023

NO

MEMBERSHIPS

REQUIRED!





Miller Coliseum 8:00AM start HALTER & SHOWMANSHIP

1. Halter Geldings

2. Halter Mares

3. Beginner Youth Showmanship (Walk Trot riders only)

4. Youth 13&U Showmanship

5. Youth 14-18 Showmanship

6. Amateur Showmanship

20 minute break for Reining & Ranch classes to school REINING & WORKING WESTERN RAIL

7. Open Jackpot Ranch Reining

8. Amateur Ranch Reining

9. Youth Ranch Reining

10. Open Jackpot Working Western Rail

11. Amateur Working Western Rail

12. Youth Walk Trot Working Western Rail

13. Adult Walk Trot Working Western Rail

14. Green Horse Working Western Rail

15. Youth 14-18 Working Western Rail

16. Youth 13&U Working Western Rail

17. Leadline – Western or Hunter Seat \$5 entry

20-minute break for Horsemanship and Pleasure classes to school

Anne Brzezicki Arena 9:00am-11:00am TRAIL & RANCH RIDING

Miller Arena classes take precedent Trail open for schooling evening prior & 8-9am All trail divisions shown at-will

18. Open Jackpot Trail

19. In-Hand Trail (all age)

20. Youth Walk Trot Trail

21. Adult Walk Trot Trail

22. Green Horse Trail

23. Youth 13&U Trail

24. Youth14-18 Trail

25. Amateur Trail

After tear down of trail, a 20-minute break will occur for Ranch Riding schooling.

At conclusion of trail classes Ranch Riding will run at-will for all divisions

26. Youth Walk Trot Ranch Riding (Pattern)

27. Adult Walk Trot Ranch Riding (Pattern)

28. Youth 14-18 Ranch Riding (Pattern)

29. Youth 13&U Ranch Riding (Pattern)

30. Green Horse Ranch Riding (Pattern)

31. Amateur Ranch Riding (Pattern)

32. Open Jackpot Ranch Riding (Pattern)

INTSU STOCK HORSE TEAM

Miller Coliseum: at conclusion of Working Western Rail/Leadline HORSEMANSHIP & WESTERN PLEASURE

33. Youth Walk Trot Horsemanship (pattern only)

34. Adult Walk Trot Horsemanship (pattern only)

35. Youth 14-18 Horsemanship (pattern only)

36. Youth 13&U Horsemanship (pattern only)

37. Amateur Horsemanship (pattern only)

38. Youth Walk Trot Western Pleasure

39. Adult Walk Trot Western Pleasure

40. Youth 14-18 Western Pleasure

41. Youth 13&U Western Pleasure

42. Green Horse Western Pleasure

43. Amateur Western Pleasure

44. Open Jackpot Western Pleasure

20-minute break for Hunter Seat Classes to school

HUNTER UNDER SADDLE & EQUITATION not before 1pm

45. Youth Walk Trot Hunter Under Saddle

46. Adult Walk Trot Hunter Under Saddle

47. Youth 14-18 Hunter Under Saddle

48. Youth 13&U Hunter Under Saddle

49. Green Horse Hunter Under Saddle

50. Amateur Hunter Under Saddle

51. Open Jackpot Hunter Under Saddle

52. Youth Walk Trot Hunter Seat Equitation (Rail only)

53. Adult Walk Trot Hunter Seat Equitation (Rail only)

54. Youth 14-18 Hunter Seat Equitation (Rail only)

55. Youth 13&U Hunter Seat Equitation (Rail only)

56. Green Horse Hunter Seat Equitation (Rail only)

57. Amateur Hunter Seat Equitation (Rail only)

FEES:

\$15/non-jackpot class (in black), \$20/jackpot class (in red)

\$15 late fee applied if not pre-entered by 11/11

\$10 office fee per exhibitor

\$25/night for stall \$35/night for RV hookup \$5/horse haul-in fee

\$10/bag of shavings, shavings will not be pre-bedded

RULES & GUIDELINES

Jackpot: \$10 of entry fee goes towards overall jackpot. 60/30/10% payout to 1st-3rd place. Checks will be mailed to the rider 3-4 weeks after the show. Green Horses can be any age but must have less than 2 years of show experience, and less than \$100 in money earnings in any association. Youth walk trot riders must have less than 2 years of show experience & no history of winning a blue ribbon in a cantering class. Walk trot riders cannot cross-enter any 3-gaited classes in any division. Horses may enter a canter class with a different rider.

ASTM Helmets must be worn in Hunter Seat Classes.

Western Hat or ASTM Helmet must be worn in Western classes.

Riders two handing in a shank will be placed below riders riding correctly.

Any aged horse can be ridden in a snaffle or bosal/hackamore.

Horses entered in Working Western Rail cannot enter in Western Pleasure classes, and vice versa. Any horse may enter Horsemanship classes.

Trail can be shown in hunter seat or western attire and tack

Showmanship can be shown in an english bridle or a halter and lead

Casual (discipline appropriate) riding attire is acceptable

Judges have final say and ruling, AQHA Level 1 rules will apply for SHOWING and EQUIPMENT rules that are not already outlined above.

Proof of Negative Coggins required on grounds

Any horses/riders deemed unsafe in the arena or warm up areas may be asked by show management to leave the riding areas.

Absolutely NO dogs are allowed in riding arenas and must be leashed if in the barns.

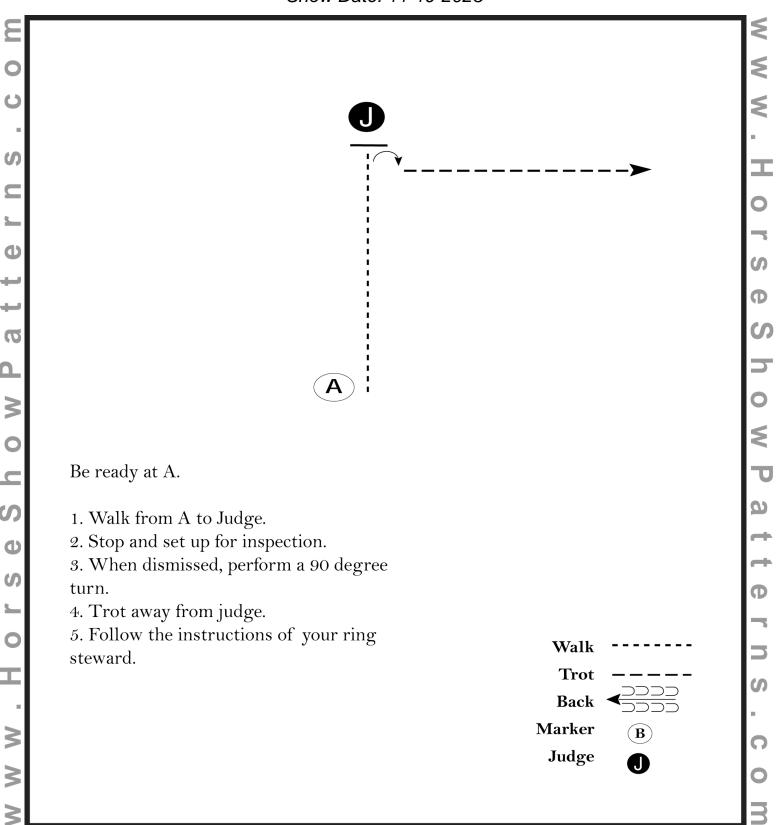
Scratches will not be refunded once the show starts.

Riders may not sign up for a class at the gate, it must be done at office.

WWW.MTSUSTOCKHORSE.ORG

Beginner Youth Showmanship & Youth 13&U Showmanship

Show Date: 11-19-2023



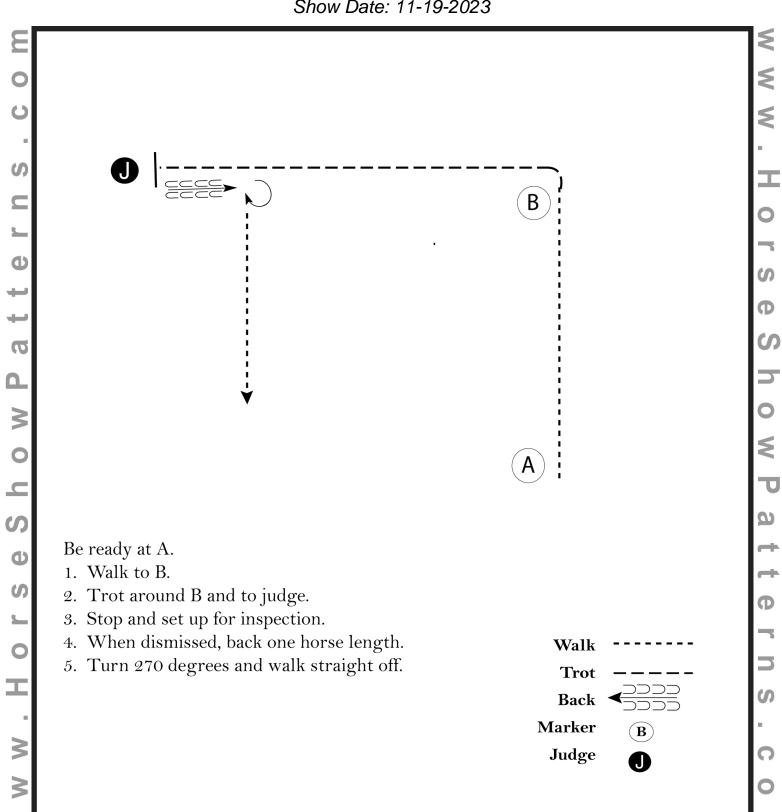
Ф

S

[S/WT-13]

Youth 14-18 & Amateur Showmanship

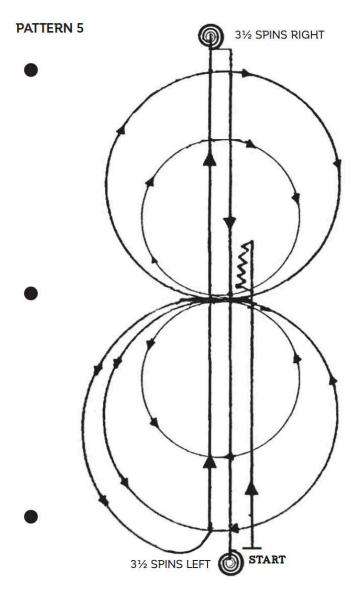
Show Date: 11-19-2023



[S/1-23]

Open Jackpot Ranch Reining

Show Date: 11-19-2023



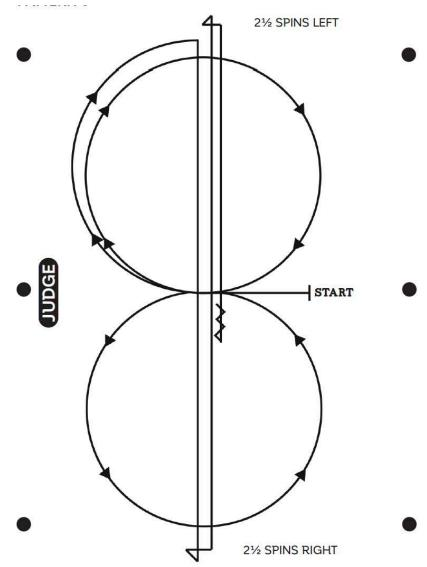
This pattern works best when the exhibitor and cattle enter from the same end of arena.

- 1. Start at end of arena. Run past center marker, stop, and back at least 10 feet.
- 2. ¼ turn to left. Complete 2 circles to left. The first circle large and fast, the second circle small and slow Change leads at the center of the arena.
- 3. Complete 2 circles to the right. The first circle small and slow, the second circle large and fast Change leads at the center of the arena.
- 4. Continue around end of arena without breaking gait or changing leads, run down center of arena past end marker, execute a square sliding stop.
- 5. Complete 3½ spins to the right.
- 6. Rundown center of arena past end marker, execute a square sliding stop.
- 7. Complete 3½ spins to the left. Hesitate to complete pattern.

[R/NRHAP-10]

Amateur & Youth Ranch Reining

Show Date: 11-19-2023

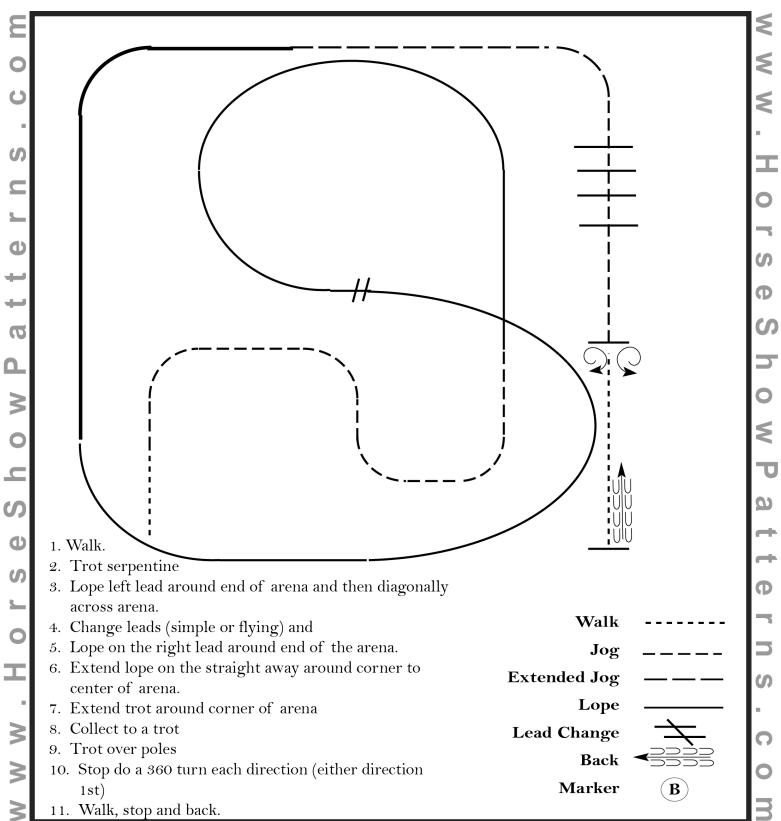


Trot to center of arena, stop. Start pattern facing towards judge

- 1. Beginning on the right lead lope one circle to the right. Change leads to the left.
- 2. Complete one circle to the left. Change leads to the right and go to the top of the arena.
- 3. Run down center of arena past the end marker and come to a sliding stop.
- 4. Complete 2½ spins to the right.
- 5. Run to the other end of the arena, past the end marker and come to a sliding stop.
- 6. Complete 2½ spins to the left.
- 7. Run past the center marker, stop, back at least 10 feet.

Jackpot Ranch Riding

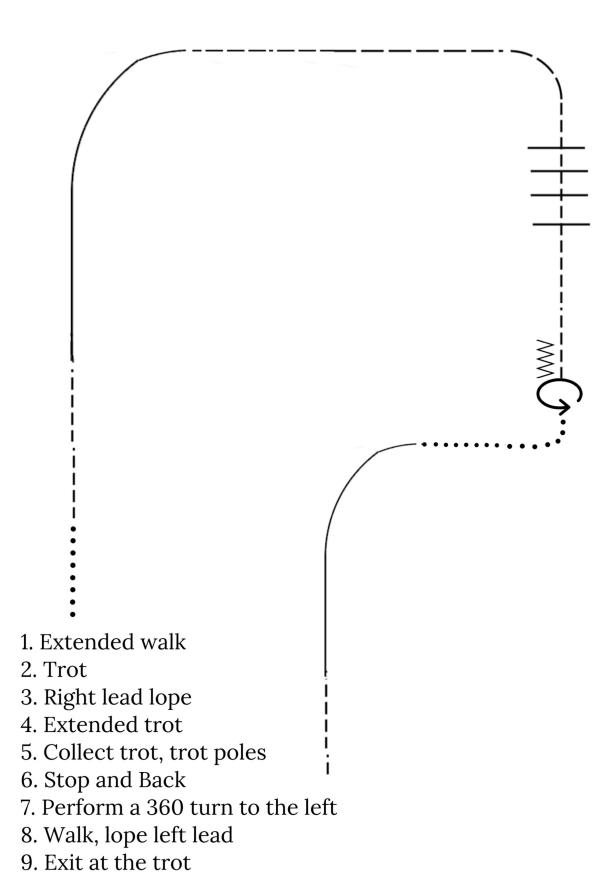
Show Date: 11-19-2023



[RR/4]

Amateur, Youth, and Green Ranch Riding

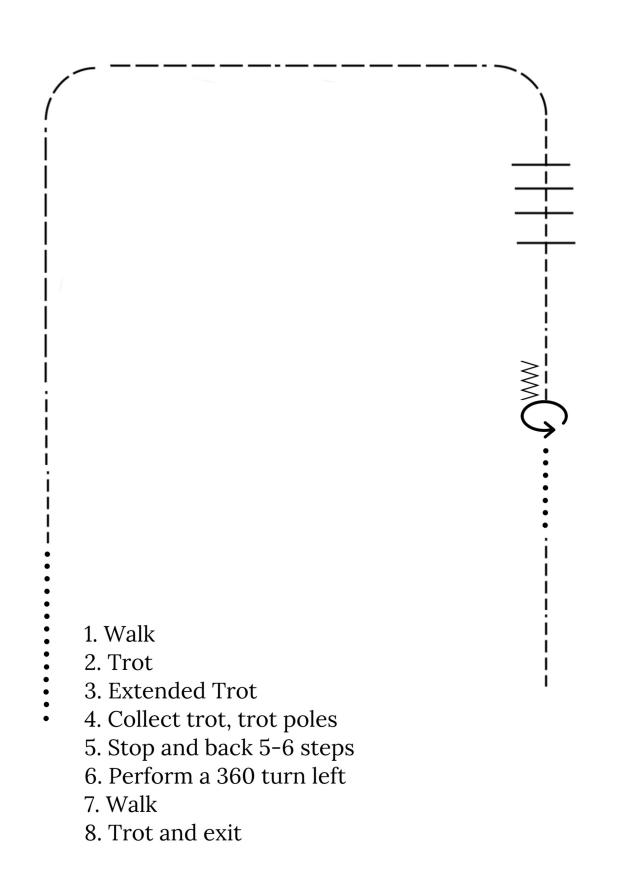
Show Date: 11-19-2023



/

Walk Trot Ranch Riding

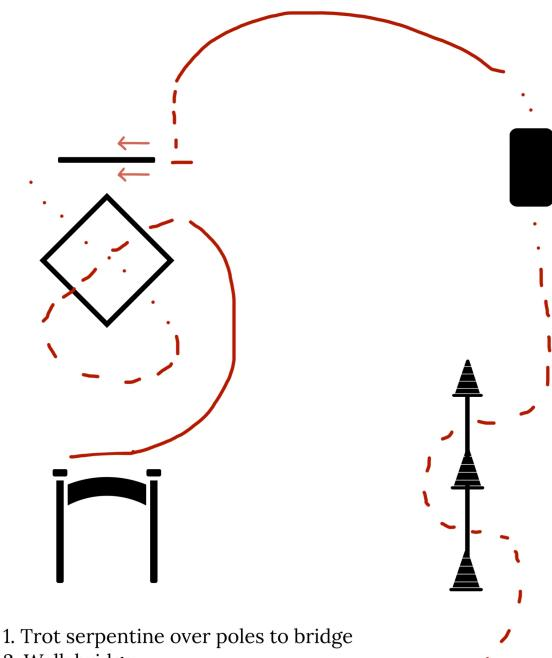
Show Date: 11-19-2023



S

Green, Amateur, and Youth Trail Classes

Show Date: 11-19-2023



- 2. Walk bridge
- 3. Lope left lead, break to trot
- 4. Stop and sidepass pole to the right
- 5. Walk through box
- 7. Trot through box
- 8. Right lead to gate, stop
- 9. Work gate and exit

Pattern Provided by:

MTSU Stock Horse Team

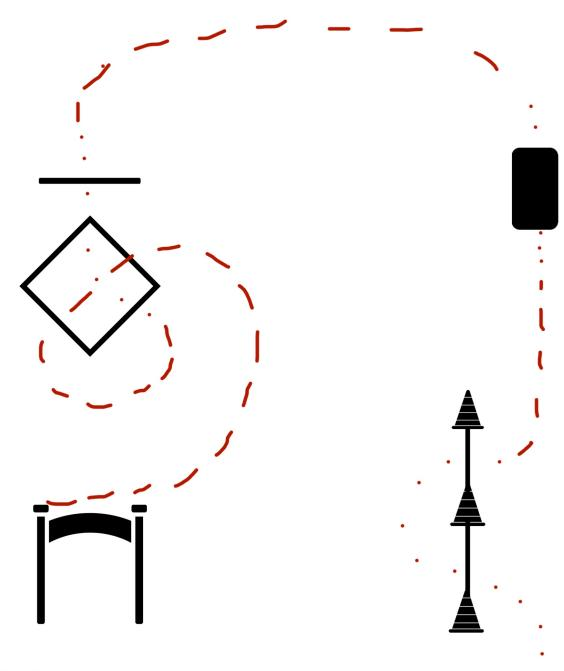
©2023 HorseShowPatterns.com. All Rights Reserved.

T/1-1]

S

In-Hand and Walk Trot Trail Classes

Show Date: 11-19-2023



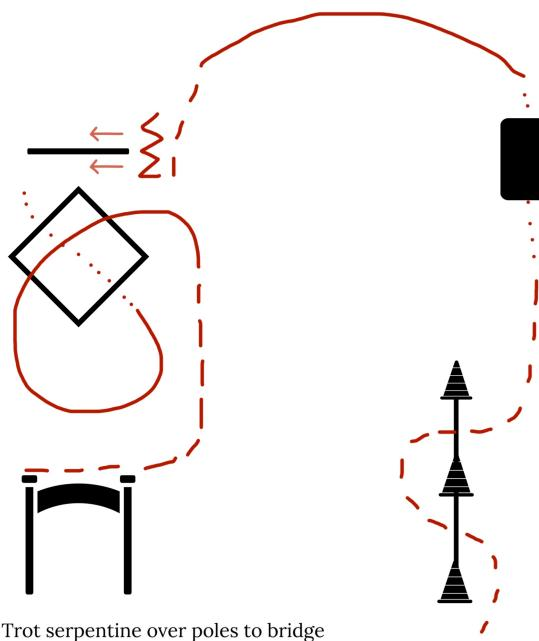
S

1]

- 1. Walk serpentine over poles
- 2. Trot to bridge
- 3. Walk bridge
- 4. Trot
- 5. Walk over pole and through box
- 7. Trot through box
- 8. Trot to gate, stop
- 9. Work gate and exit

Open Jackpot Trail

Show Date: 11-19-2023



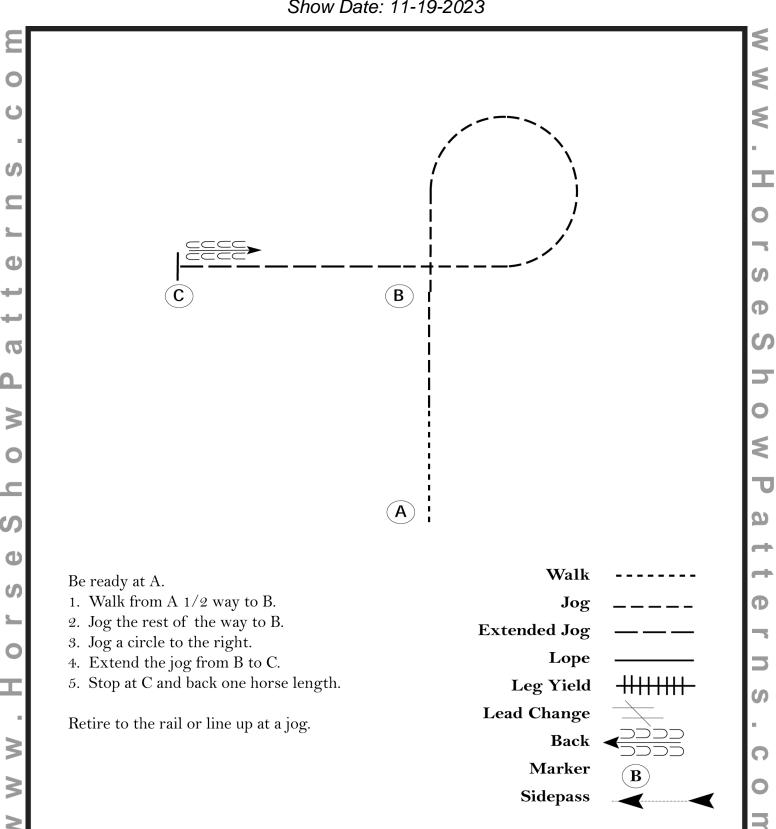
S

-1]

- 1. Trot serpentine over poles to bridge
- 2. Walk bridge
- 3. Lope left lead, break to trot
- 4. Stop and back until even with sidepass pole
- 5. Sidepass to the right
- 6. Walk through box
- 7. Lope right lead through box
- 8. Trot to gate
- 9. Work gate and exit

Walk Trot Horsemanship

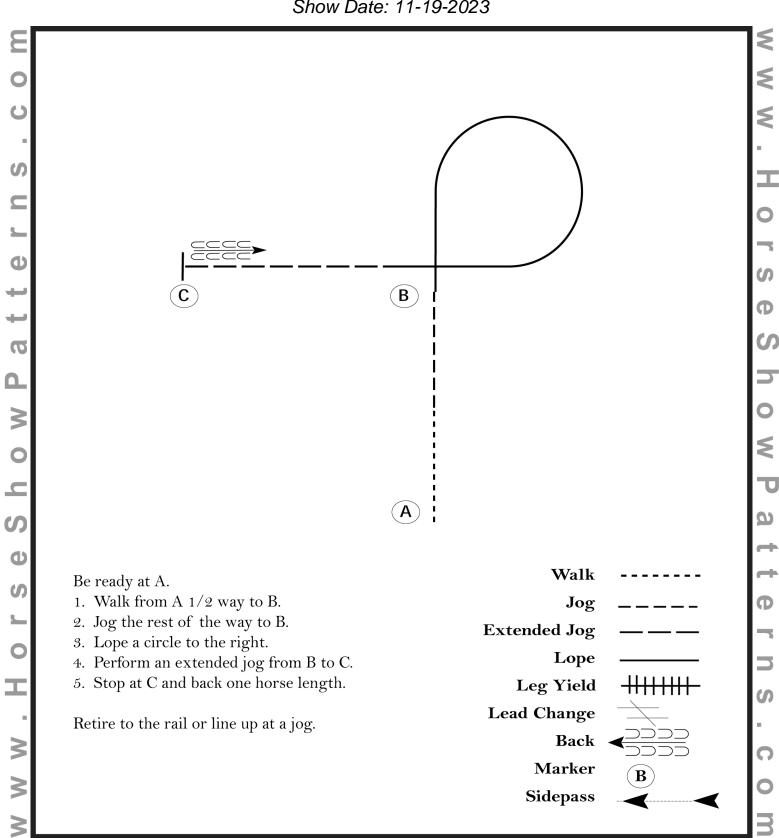
Show Date: 11-19-2023



[WH/WT-25]

Youth 13&U Horsemanship

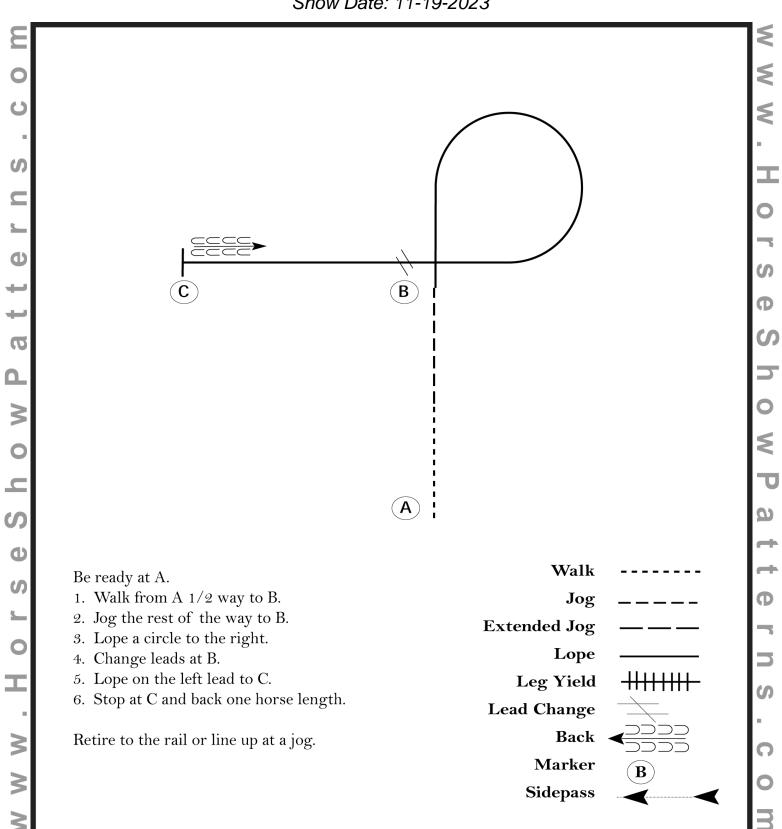
Show Date: 11-19-2023



[WH/1-25]

Youth 14-18 & Amateur Horsemanship

Show Date: 11-19-2023



[WH/2-25]